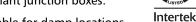
Spur Chandelier

TECHLIGHTING

CHANDELIER

GENERAL PRODUCT INFORMATION:

These fixtures are intended to be installed utilizing NEC compliant junction boxes.



This product is suitable for damp locations.

This product may be dimmed with a low-voltage electronic dimmer.

The fixture can be mounted to a ceiling with a 42 degree slope maximum.

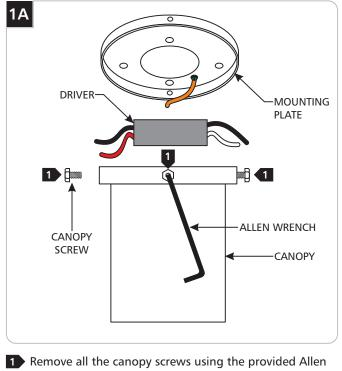
This instruction shows a typical installation.

CAUTION - RISK OF FIRE This product must be installed in accordance with the applicable installation code by a person familiar with the construction and operation of the product and the hazards involved.

Use minimum 90°c supply conductors.

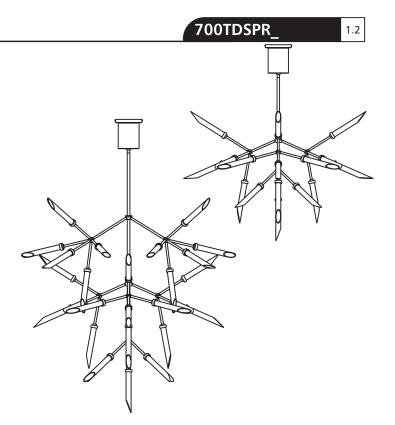
Two Person Installation Recommended

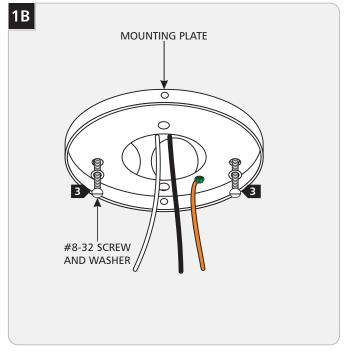
Install the Mounting Plate



Remove all the canopy screws using the provided Allen Wrench.

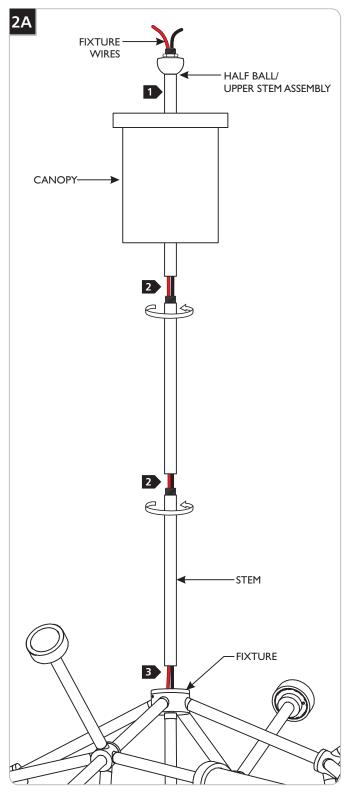
2 Remove the mounting plate and driver from the canopy.





Secure the mounting plate to the electrical box with the two washers and #8-32 screws provided.

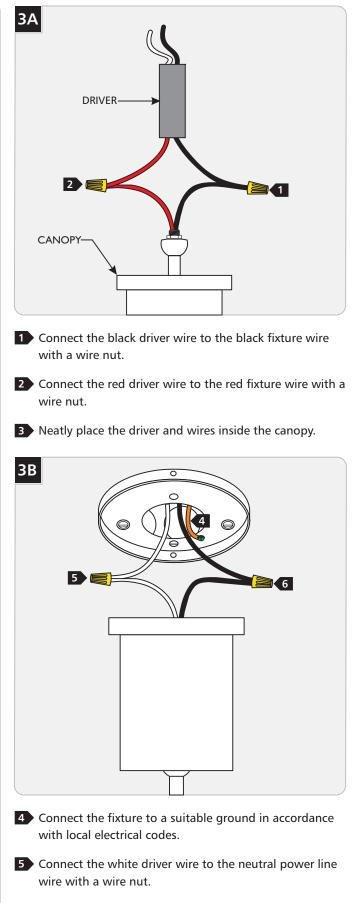
Assemble the Fixture



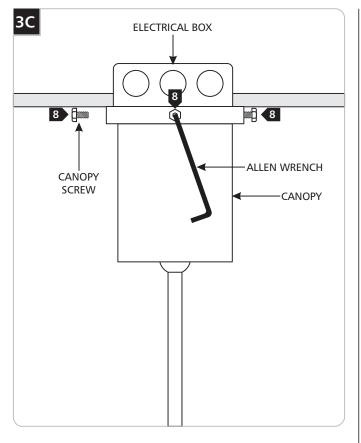
Feed the half ball/upper stem assembly through the top of the canopy.

- 2 Determine the desired height of the fixture using the provided stems and assemble them by screwing them together.
- **3** Feed the fixture wires through the stem and half ball assemblies, then screw the stem assembly to the fixture.

Install the Fixture

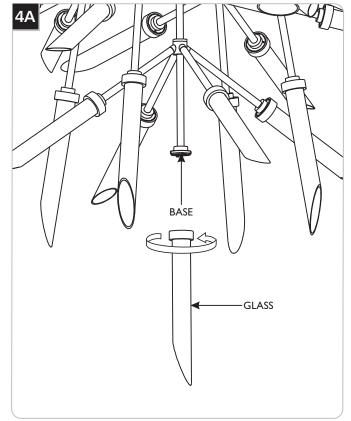


6 Connect the black driver wire to the hot power line wire with a wire nut.



- Neatly place all wires and wire nut connections inside the canopy.
- Align the canopy holes with the mounting plate holes.
 Secure the canopy in place by tightening the canopy screws using the provided Allen Wrench.
 NOTE: The fixture can be mounted to a ceiling with a 42 degree slope maximum.

Install the Glass



Install the glass by screwing it into the base. Do not over-tighten.

SAVE THESE INSTRUCTIONS!



www.techlighting.com © 2018 Tech Lighting, L.L.C. All rights reserved. The "Tech Lighting" graphic is a registered trademark of Tech Lighting, L.L.C. Tech Lighting reserves the right to change specifications for product improvements without notification. A Generation Brands Company